

Microsoft OneDrive

Guides on logging in, uploading files, and managing permissions for Microsoft OneDrive





- [Help Catalog](#)

Help Catalog

List of Microsoft OneDrive resources:

Basics:

Video Training (source: [Microsoft OneDrive Video training](#))

	Quick start
	Get started with OneDrive (business)
	Manage your files
	Share and sync

Source: [OneDrive Training Website](#)

Uploading Files

1. [Uploading Files to OneDrive for Business](#)
2. [Create a document from OneDrive for Business](#)
3. [Add and sync shared folders to OneDrive](#)
4. [Save screenshots to OneDrive automatically](#)
5. [Save photos and videos to OneDrive automatically](#)
6. [File types supported for previewing files in OneDrive, SharePoint, and Teams](#)
7. [Files save to OneDrive by default in Windows 10](#)

Managing Files

1. [Find your SharePoint and Teams files in OneDrive for Business](#)
2. [Move files and folders between OneDrive and SharePoint](#)
3. [Copy files and folders between OneDrive for Business and SharePoint sites](#)
4. [Sort, rename, or move photos and files in OneDrive](#)
5. [Organize and find photos in OneDrive](#)
6. [Download files and folders from OneDrive or SharePoint](#)
7. [Use OneDrive to fetch files on a PC](#)
8. [Delete files or folders in OneDrive](#)

Securing your Files

1. [Back up your Documents, Pictures, and Desktop folders with OneDrive](#)
2. [Restore deleted files or folders in OneDrive](#)
3. [Restore a previous version of a file in OneDrive](#)
4. [Restore your OneDrive](#)
5. [Ransomware detection and recovering your files](#)
6. [What to do when a malicious file is found in SharePoint Online, OneDrive, or Microsoft Teams](#)
7. [Report abuse in OneDrive](#)
8. [How OneDrive safeguards your data in the cloud](#)